
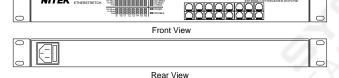
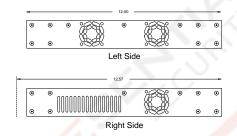
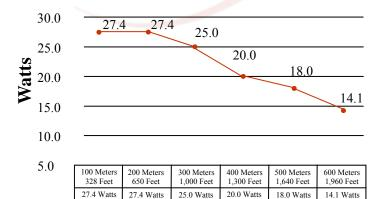
# NITEK \_\_\_\_\_ EMISSOU UTP DECEMEN WITH FOR







## Available PoE Wattage At PoE Device



<sup>\*</sup> Results charted were calculated using four pair 24awg Cat5e cabling.

### **Description**

The ER16500U is another component of NITEK's cutting edge **Etherstretch** line. Our **Etherstretch** solution allows for the utilization of existing cable infrastructure (coax or UTP) to transmit data from IP cameras and other network devices along with power to operate these networked devices over the given wire media.

The ER16500U is a multi-port Ethernet switch and PoE+ extender for IP video cameras. This Layer 2 PoE+ switch with Gigabit LAN connections operates as a standard switch for all Ethernet devices up to 100 meters but when used in conjunction with the ET1500U transmitter unit (sold separately) operating distances can be extended to over 600 meters (2000 feet). This makes it ideal for mixed use applications where equipment can be both under 100 meters or up to 600 meters. It provides 802.3AT level (25.5 watts) for PoE+ powered devices up to 300 meters and greater then 802.3AF level power to 600 meters. (See PoE wattage chart for specifics) Being a fully functioning Layer 2 switch it easily integrates into standard network infrastructure.

Using the ER16500U over any ordinary 4 pair category cable for a distance of 600 meter requiring only the ET1500 transmitter to provide a 100Mb per channel and power for the mega pixel cameras. The 100Mb bandwidth will easily operate even high bandwidth IP cameras or any other Ethernet device.

The ER16500U receiver and ET1500U transmitter require very little installation time & absolutely no set up or configuration. The system is completely transparent to the network with no IP or MAC addressing required. Simply connect a network device to the transmitter. LED connectivity indicators on the receiver show the status of network communication and PoE power. The ER16500U Etherstretch network extender overcomes cable distance limitations inherent in traditional networking topologies.

#### **Features**

- Transmits up to distances of 600 meters (2000 ft)
- Rack mounted multi-channel Etherstretch solution
- Includes a built-in power source for all connected devices
- Gigabit output network connectivity
- Supports 10/100 and PoE over UTP (CAT5e / CAT6)cables
- Supports mega-pixel technology
- Fully transparent to the network
- Supports any network device, including IP cameras
- Remotely powers network devices and transmits IP data over network category cables up to 600 meters/2000 feet
- Easy to install, no set up required
- No MAC or IP addressing required
- LED indicators for network signals, link status and power
- Short circuit, over current and over voltage protection
- Supports IEEE802.3af (15.4W) and IEEE802.3at (25.5W)
- Ground loop isolation











5410 Newport Drive, #24 Rolling Meadows, IL 60008 Phone: (847) 259-8900 Fax: (847) 259-1300 E-mail: info@nitek.net WWW.NITEK.NET De Schans 19-21 2a 8231 KA Lelystad Tel: +31(0)320-230005 Fax: +31(0)320-282186 E-mail: info@nitek.nl WWW.NITEK.NL

# **TECHNICAL SPECIFICATION**

#### **Receiver Unit**

**Network Output Port** 2 RJ45 Connectors, 1 Gigabit each

Link Port 16 RJ45 Connectors Dimensions 1 RU x 12.0"D

Operating Temperatures Shipping Weight 0° to 52° C / 32° to 125° F

12 lbs

Shipping Dimensions 18"W x 24"H x 8.5"D

Power Requirements IEC380 connector - 110-240VAC/50-60Hz/640Watt Max

LED Connectivity Indicators Link Status, Power, PoE Out, 10/100/1000Mb

Standard rack mounting Mounting Humidity Up to 95% non-condensing

Total Power Output 408 watts

PoE Capabilities Compliant w/ IEEE 802.3af & IEEE 802.3at standards per port

# Common Installation Type

